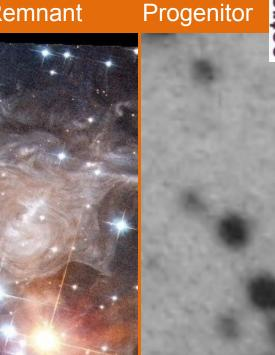
Unveiling the Nature of Red Novae Cool Explosions Using Archive Plate Photometry

Vitaly Goranskij¹ Natalia Metlova¹ Alla Zharova¹ Sergei Shugarov^{1,2} Elena Barsukova³ Peter Kroll⁴

¹Sternberg Astronomical Institute, Moscow University
²Astronomical Institute, Slovak Academy of Sciences
³Special Astrophysical Observatory, Russian Academy of Sciences
⁴Sternwarte Sonneberg, Germany

V838 Mon Remnant



HST, 2006 September

SAI Crimean Station, 50 cm Maksutov telescope, V band, 1977 February

What are the red novae?

The new class of Stars Erupting into Cool Supergiants (SECS, Munari et al., 2002)

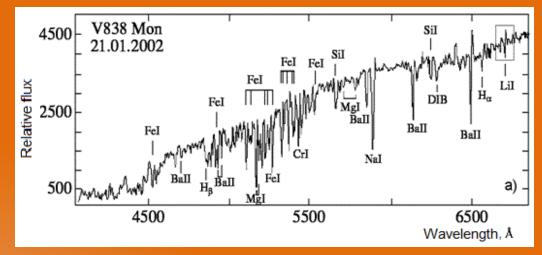
Objects:

```
V1006/7 in M31 = RV = McD 1988
No.1
V4332 Sgr, 1994*
V838 Mon, 2002*
V1309 Sco, 2008
```

V1148 Sgr, 1943 (no photometry) OGLE-2002-BLG-360 ? (no spectra)

OT 2006-1 in M85? (too luminous) PTF 10fqs in M99? (too luminous)

*) There are observations of progenitors in Moscow and Sonneberg collections



A typical spectrum of a red nova in outburst. It is K0 I of V838 Mon.

V4332 Sgr is an old-age object at the Galactic latitude of -9.4° . Halo or thick disk object.

V838 Mon is a young object associated with the cluster of B stars and the dust environment.

Observations



Digitization

40 cm astrograph, SAI Crimean Station. Field 10×10°, scale 120"/mm, exposures of 45 min, plate limit ~17 mag

> 50 cm meniscus Maksutov telescope AZT-5. Field 3.7×3.7°, scale 103"/mm, exposures of 60 min, plate limit ~20 mag




SAI CREO scanner TIFF BITMAP Eastmen Kodak image MaxIm DL image Change cuts FinePix F10 camera **JPEG** BITMAP FujiFilm, grey mode image **MS** Paint image + ordinary convex lens [!]


The second method can't be used for wide fields due to lens distortion but is good for a single star with outskirts. It may be widely used by students and amateurs even without support stands.

AZT-5 telescope archive CREO scans B


V4332 Sgr




POSS O 1950

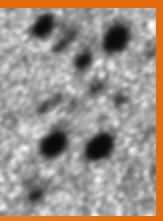


CCD B: 2005. 06. 08




1986. 06. 15





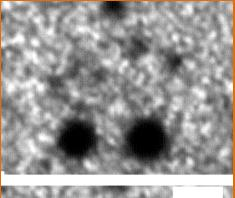
1980.07.15

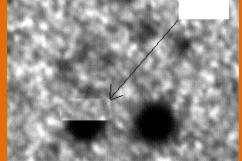


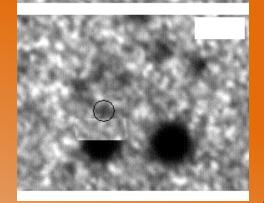
1986.06.08

Influence of a close star.

Fragments of frames distorted by a brighter star were changed by fragments of a blank sky from the same frame.



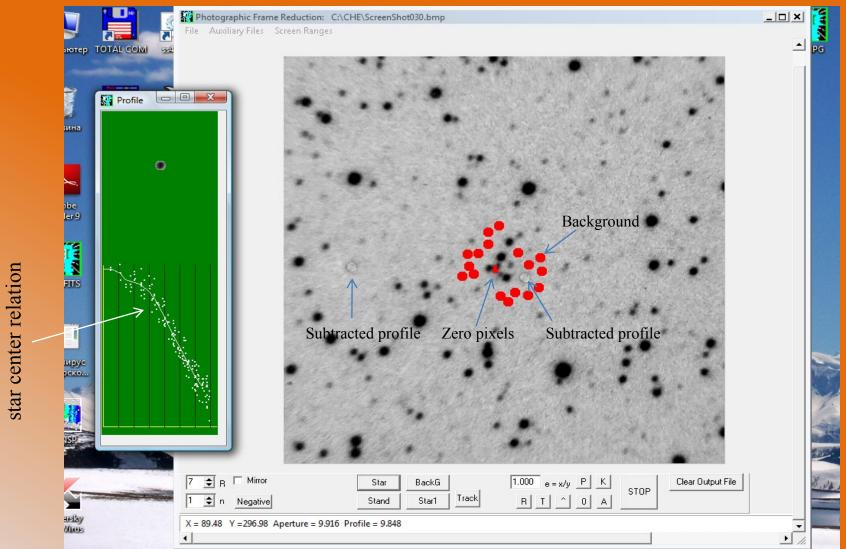




Digital Reduction

Pixel value vs distance from the

The software interface



Another way to correct pixels of measured star distorted by neighbor stars is shown. We send zero values to distorted pixels. Then star profile center is calculated without them. In calculation of integral signal, the distorted values are changed with average profile values. Then average profile is subtracted from the image of the star. Lens distortion is visible at the edge of the frame.

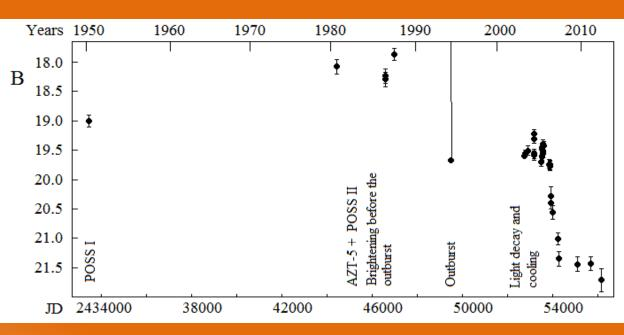
The characteristic curve was approximated by a 1-st or 2-nd order polynomial. 17-23 comparison stars were used.

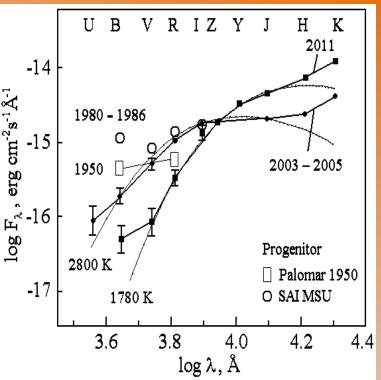
V4332 Sgr

The Light Curve.

Progenitor became brighter by $\sim 1^{m}$ before the 1994 outburst.

Remnant has weakened abruptly between 2006 and 2008, and its temperature decreased by ~1000 K.





Spectral Energy Distributions of the Progenitor and the Remnant.

Distributions of the remnant are given for the continuum of the red M type star, the contribution of emission lines is subtracted.

The progenitor was a red star with the blue excess. The excess vanished after the outburst, but the red star remained at the same level.

V4332 Sgr

Spectroscopy of the remnant

Cool (1050 K) gas nebula + M type star.

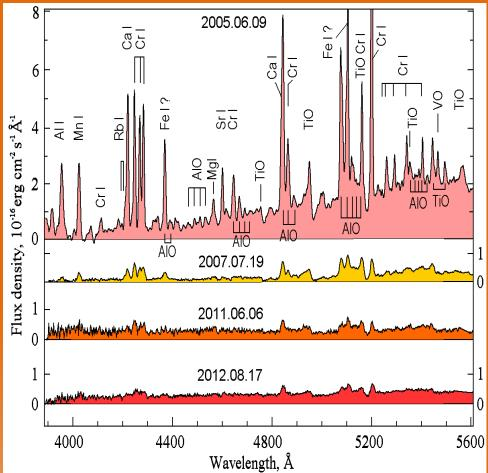
Fluxes of the nebula decreased between 2003 and 2012 by ~30 times with exponential law.

Continuum intensity of M star changed abruptly in the blue region by 4 times, with the blackbody temperature dropped by 1000 K.

Possible nature of V4332 Sgr:

-Explosion of a blue straggler in the system with an M giant. Straggler might be a contact binary system, and the event might be a merger. First it passed stage of common envelope (pre-outburst brightening as in V1309 Sco).

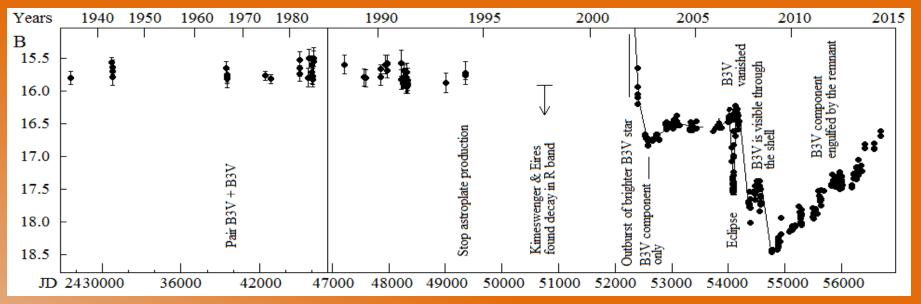
–Interaction of merger with the M giant was observed, but the M star was not the exploded star.



Photometrically calibrated BTA/SCORPIO spectra in the blue region

V838 Mon

Photometric evolution



148 *B* band plates AGFA Astro/ORWO ZU2&ZU21, 1928 – 1994 in Sonneberg and Moscow suitable for eye estimates.

57 of them are good for measurement (accuracy varies within $0^{m}.06 - 0^{m}.23$, mean $0^{m}.13$).

50 *V* band Kodak 103aD + V filter in Moscow (all good for measurement, accuracy $0^{m}.04 - 0^{m}.20$, mean $0^{m}.08$).

The progenitor of V838 Mon was a binary system of B type stars. We were able to separate contributions of both components in common light as the light lost in explosion or in eclipse. In the first case, exploded star remnant disappeared from B and V bands because its spectrum shifted to the red due to cooling. And its lost light was measured in BV bands. In the second case, the secondary star disappeared in all bands of UBVRI system, and its lost light was measured in each band. The light of exploded star was found as difference between common light and light of B type companion.

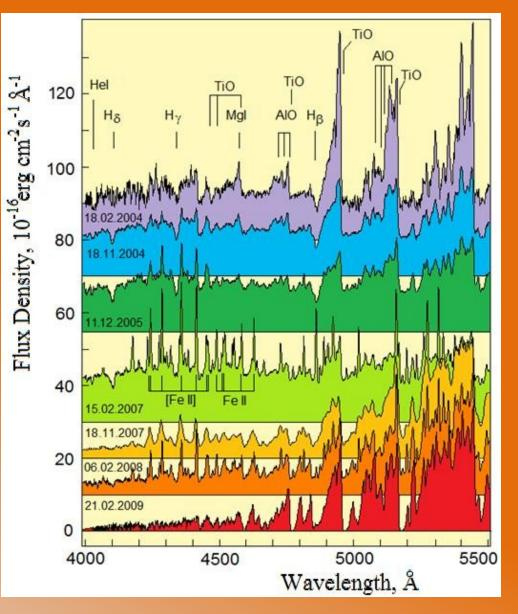
Spectral evolution of V838 Mon remnant

B3V companion and cool M-type stellar remnant. Approach of B3V companion to M star: emission lines strengthen due to ionization of cool gas.

Submergence the companion to M star: strong emission, B-type star still visible .

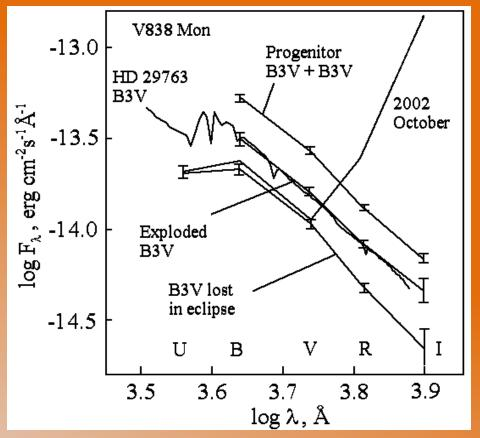
B-type star is in the void under the exterior shell.

B star disappeared totally inside the remnant, emissions vanished. Zero fluxes are seen in the bottom of TiO bands.



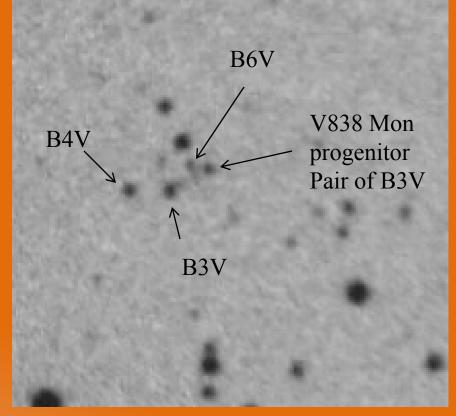
Calibrated BTA/SCORPIO spectra, 2004 – 2009

V838 Mon progenitor



Energy distributions of combined light of the binary (top), B3V type companion (bottom), and exploded component (middle, compared with HD 29763, B3V).

AZT-5(V)+ 40-cm astrograph (B)+ DSS (RI)

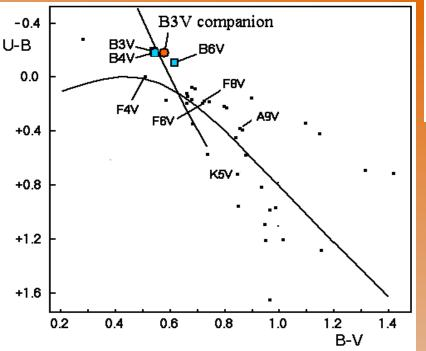


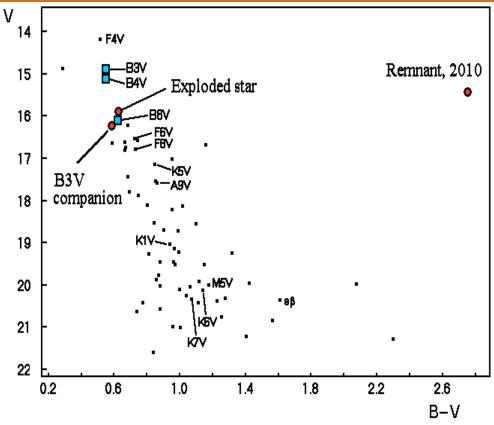
Afsar-Bond cluster. Photographic V band image taken 25 years before the explosion with the 50 cm Maksutov AZT-5 telescope of SAI Crimean Station on 1977 September 21.

A pair of B3V type stars of V838 Mon progenitor looks fainter than single B3V type cluster member. They are unusual subluminous stars. Afsar-Bond Cluster Photographic and CCD photometry

Location of V838 Mon components in Color-Magnitude and Color-Color diagram plotted for nearby stars

Three B-type stars and two components of V838 Mon belong to Afsar-Bond cluster.



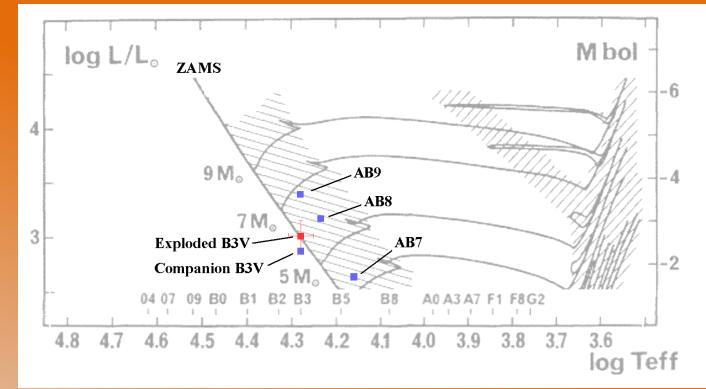


Cluster members and V838 Mon components have similar reddening.

Spectra of faint nearby stars taken with 6 m telescope BTA show that they are foreground objects.

Location of V838 Mon components in the Spectrum-Luminosity Diagram

Fragment from Fig. 1 by Schaller et al. (1992)



Basic data sources:

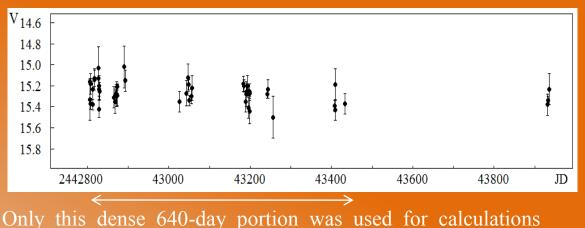
Distance 6.1 ± 0.6 kpc (Bond et al., 2008; echo);

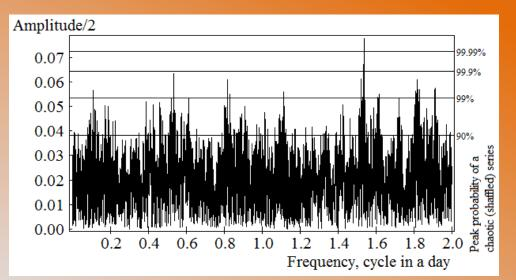
Reddening E(B-V) = 0.87 mag, $A_v = 2.68 \text{ mag}$ (Munari et al., 2005); [our value is 0.77 mag]; Spectra of cluster members and V838 Mon companion from Afsar & Bond (2007); Photometry in the V band is ours; Bolometric corrections of B type stars from Nieva & Przybilla (IAUS 272 Paris 2010);

Bolometric corrections of *B*-type stars from Nieva & Przybilla (IAUS 272, Paris, 2010); Evolutionary tracks from Schaller et al. (1992), Y=0.300, Z=0.020.

Examination of V838 Mon progenitor's V magnitude series for periodicity

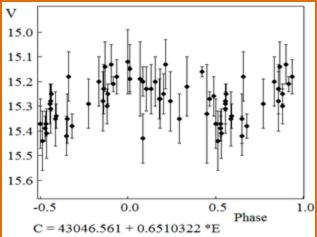
It is known that the light contribution of exploded star in a binary was 57.6 per cent.

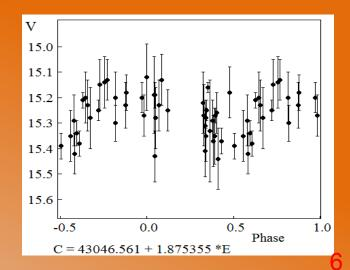




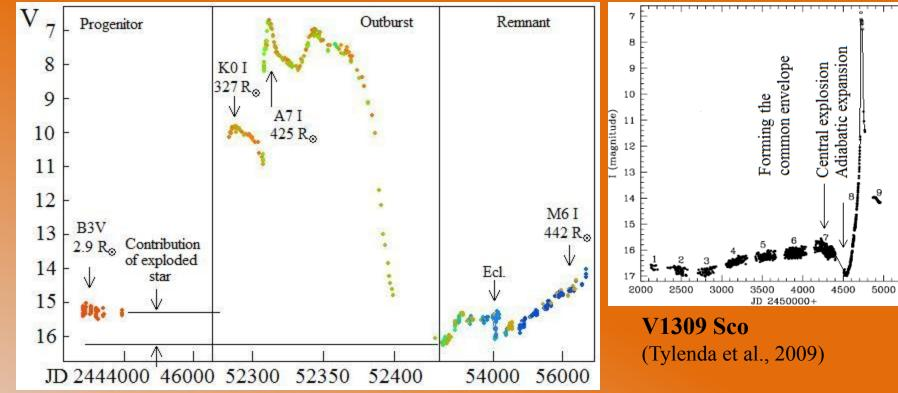
Deeming amplitude spectrum. Peak probabilities are compared with those of a chaotic series.

These two best periods are of low significance





Pre-outburst expansion of the envelope in the condition close to adiabatic



Radius of V838 Mon estimated using Stephan-Boltzmann formula $L = 4\pi R^2 \sigma T^4$. When the outburst began, the star had already large radius and its surface area had increased by 12700 times. The luminosity increased only by 220 times. Forming of the massive common envelope and its adiabatic expansion in V1309 Sco before the outburst.

5500

The exploded star's envelope has undergone pre-outburst expansion in the conditions close to adiabatic which continued at least four years.

Nature of cool explosions

In a massive star experienced a central energy release, the massive envelope gets a slow push inside.

The radiation transfer time exceeds its dynamic expansion time by many orders of value, so the energy of explosion is concentrated in the bottom of the expanding envelope.

The surface area of the envelope becomes very large when the radiation reaches it, and the explosion energy is insufficient to heat the star surface to a high temperature.

Nature of red novae

Reasons of such energy releases may be both the merger of stellar nuclei after forming a massive common envelope in a contact binary, and the instability in the nucleus of a single massive young star.

So, the red nova phenomenon is representative of both old and young stellar populations.

Thank you